A Mixed Initiative Semantic Web Framework for Process Composition

Jinghai Rao¹, Dimitar Dimitrov², Paul Hofmann² and Norman Sadeh¹

¹School of Computer Science, Carnegie Mellon University 5000 Forbes Avenue, Pittsburgh, PA, 15213, USA {sadeh, jinghai}@cs.cmu.edu ²SAP AG Dietmar-Hopp-Allee 16, D-69190, Walldorf, Germany {paul.hofmann, dimitar.dimitrov}@sap.com

Abstract. Semantic Web technologies offer the prospect of significantly reducing the amount of effort required to integrate existing enterprise functionality in support of new composite processes.— whether within a given organization or across multiple ones. A significant body of work in this area has aimed to fully automate this process, while assuming that all functionality has already been encapsulated in the form of semantic web services with rich and accurate annotations. In this article, we argue that this assumption is often unrealistic. Instead, we describe a mixed initiative framework for semantic web service discovery and composition that aims at flexibly interleaving human decision making and automated functionality in environments where annotations may be incomplete and even inconsistent. An initial version of this framework has been implemented in SAP's Guided Procedures, a key element of SAP's Enterprise Service Architecture (ESA).

1. Introduction

Service Oriented Architectures (SOAs) provide a framework within which enterprises expose functionality in the form of loosely coupled services that can be integrated and consolidated in response to demand for new applications (or services). Over the past several years, languages and frameworks have been proposed to develop and leverage rich semantic service annotations in support of both service discovery and composition functionality - e.g. [5, 7, 8]. A significant portion of this work has been devoted to scenarios aimed at automating service discovery and composition functionality (see surveys in [12, 13] – notable exceptions include the semi-automated web services composition approaches reported in [14, 15, 16]. While valuable, this work does not address the challenges involved in training personnel to efficiently and accurately develop the necessary service annotations and ontologies. Nor does it fully recognize the amount of effort involved in annotating legacy applications in use in both small and large organizations. What is needed for enterprises to be able to exploit the power of semantic web service technologies are tools that can effectively support their personnel from day one with significantly incomplete and possibly inconsistent annotations. These tools therefore need to be highly interactive in nature. They need to support users through suggestion, completion and verification functionality, while always allowing them to override their recommendations. In other words, situations where recommendations are ignored by the user are potential indicators of inconsistencies in the underlying model.

In this article, we present a *mixed initiative framework* for semantic web service discovery and composition intended for that purpose. Research in mixed initiative planning and scheduling has a rich history of its own, starting with the work of Allen and others [27, 28]. This also includes our own work on integrating process planning and production scheduling and on supporting coordinated supply chain planning and scheduling across supply chains [3, 4]. In contrast to this prior work, the tools presented in this paper do not assume complete or even consistent ontologies and annotations. Instead they are based on the premise that users should retain close control over many decisions while having the ability to selectively delegate tedious aspects of their tasks. Automated service discovery and composition functionality is merely used to selectively intervene and assist users in some of their tasks by providing suggestions, verification, and completing some of the user's decisions. This enables the user to dynamically choose how much of the discovery and composition process to delegate and how much of it to retain control over.

The framework we present has been validated in the context of SAP's Guided Procedures, a key element of SAP's Enterprise Service Architecture (ESA) [17] and its Composite Application Framework (CAF) [18]. Specifically, CAF is built into SAP's Net-Weaver [19] to support the development of cross-functional applications and business processes. Guided Procedures (GP) [20] is the tool developed as part of CAF to enable lay users (i.e. users without software development skills) to set up and execute new collaborative business processes out of existing functionality and applications. Target users include SAP personnel as well as SAP consultants and "analyst" users responsible for the customization, refinement and composition of applications and services at client organizations. It should be pointed out that the mixed initiative framework presented in this paper is not specific to GP and that it could be applied across a broad range of other service discovery and composition scenarios.

The remainder of this paper is organized as follows. Section 2 introduces Guided Procedures and our mixed initiative framework for semantic service discovery and composition. Section 3 details our modeling framework, Section 4 discusses the underlying semantic web reasoning and service discovery and composition functionality used in our framework. This includes the way in which some of this functionality has been broken down in support of our mixed initiative framework. Section 5 revisits the Guided Procedures scenario introduced earlier. Section 6 discusses the framework's current implementation and presents an initial set of empirical results. Concluding remarks are provided in Section 7.

2. A Mixed Initiative Framework for Service Discovery and Composition

SAP's **Guided Procedures** (GP) allow users to define new composite applications and processes by re-using, integrating and orchestrating existing functionality encapsulated in the form of *composable elements*. In GP, composable elements comprise primitive func-

tionality ("callable objects" and "actions" in the GP jargon) as well as composite functionality (or "blocks" in the GP jargon), including complex processes and services.

Usage scenarios range from assisting SAP consultants as they tailor and combine existing SAP modules and functionality to capture the **processes and policies of a particular company**, to scenarios where analyst users build new **composite applications** that leverage functionality exposed by third party partners in the form of **web services**.

The mixed initiative framework for semantic web service discovery and composition described in this paper has been implemented as a recent addition to SAP's Guided Procedures, though its applicability extends beyond this particular environment. It enables users to annotate composable elements with semantic profiles that refer to concepts in an open collection of ontologies. These annotations are used by mixed initiative functionality to support users at **design time** as they specify abstract requests for composite applications, search for, select among, and compose available services to satisfy these requests. This functionality is presented to users in the form of simple services that can selectively intervene at different points in this often highly iterative process (Fig. 1). They provide suggestions, offer to complete tedious steps and verify decisions made by users, while always allowing them to manually override their recommendations and regain control.

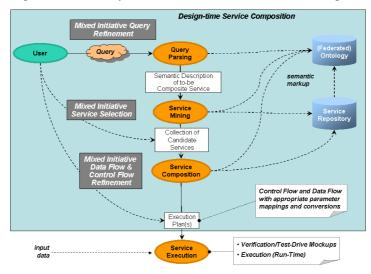


Fig. 1. Simplified Workflow – Mixed initiative design-time functionality supports users as they refine the specification of composite services, identify and select relevant services and compose them. Actual workflows often involve multiple iterations.

The development of composite services tends to be an iterative process, where users successively specify and relax requirements while tailoring and combining existing functionality to satisfy these requirements. The GP framework is intended to accommodate different work styles ranging from "top down" approaches, where a user specifies an abstract description of a desired composite service to more serendipitous or "bottom-up" approaches where users directly edit and compose existing services – and anything in between. Abstract descriptions of composite services will be in the form of constraints on desired input and output parameters as well as on the state of affairs both prior to and

after invoking the composite service. A simple example of such an abstract description could read "I want a service that takes a RFQ as input and generates a Quote as output". A more complex description could be of the form "I want a service that takes care of all RFQs that have not yet been processed".

While relying on semantic annotations to guide mixed initiative service discovery and composition, our framework recognizes that **GP users cannot be expected to be experts in annotating composable functionality**. Instead, it is understood that typical users will often fail to initially identify (or specify) relevant annotations. Accordingly our framework is designed to **operate with partial annotations** and help users become better at annotating composable functionality over time. As annotations become richer and more accurate, the quality of the guidance provided by our framework also improves and users gradually learn to take advantage of it. Because mixed initiative functionality is provided in an unobtrusive way, it never hinders users.

Broadly speaking, our framework's mixed initiative functionality consists of simple, often customizable, services capable of providing suggestions and feedback to users as they deal with each of the following three sets of key decisions:

- Semantic Discovery: This functionality enables users to search repositories of composable functionality, based on both functional and non-functional attributes (e.g. [9]) e.g. searching for one or more services that could help build a composite application. Functional attributes include input, output parameters as well as preconditions and effects. Non-functional attributes refer to other relevant characteristics such as accuracy, quality of service, price, owner, access control restrictions, etc.
- 2. Semantic Dataflow Consolidation: This functionality assists users by automatically suggesting ways of mapping input and output parameters of composable functionality elements as they are being composed. This includes functionality to automatically complete an existing step this is similar to "code completion" functionality except that it is based on semantic reasoning. It also includes verification functionality that flags seemingly erroneous or inconsistent assignments.
- 3. Semantic Control Flow Consolidation: This is similar, except that here were are concerned with the order in which services will be executed. This includes reasoning about the availability of necessary input variables and, more generally, about the preconditions and effects associated with the execution of different services. Again this functionality can be provided in the form of suggestions or to help verify the correctness of decisions made by users. It can be invoked for an entire process or just for two or more steps in a process currently under construction. Suggestions can include the introduction or removal of particular sequencing constraints. It may also involve identifying and adding one or more additional steps to a partial process. In general, users should be able to specify how much they want to delegate at any point in time, e.g. whether to request help with a small subproblem or with a more extensive portion of an existing solution.

As users interact with the above functionality, they should always have the flexibility to selectively revise and complete existing annotations. Over time, we also envision adding global analysis functionality. This would go beyond just verifying the correctness of composite applications to include identifying redundancies and inefficiencies in processes.

3. Underlying Representation Model

Below, we briefly review the way in which ontologies and semantic web technologies are organized and provide an overview of the underlying service model and annotations used in our framework.

3.1 Ontologies

An ontology is simply a description of concepts relevant to a given domain along with attributes/properties characterizing these concepts. By relying on shared ontologies, namely by agreeing on the definition of common concepts, developers within a given organization can define composable functionality elements that refer to the concepts in these ontologies. So can enterprises as they selectively expose composable functionality elements to business partners in the form of (semantic) web services. It is notable that we use OWL language to annotate the concepts in describing the components in the GP. Although the upper model for the components is very similar to OWL-S, our framework is not restricted to OWL-S language. This services can also be described by other semantic web service description languages, like METEOR-S [23], WSDL-S [24] or WSMO[21].

A composable (functionality) element can be either an atomic service (e.g. a GP Callable Object, Action, including external services wrapped as such) or a composite service (e.g. a GP Block or Process). It is described (or "annotated") by its Input parameters, Output parameters, Preconditions, Effects and Non-functional attributes

Both preconditions and effects are currently represented using "status" objects. The preconditions are currently interpreted as being part of a conjunction, namely all preconditions need to hold before activating the composable element. A composable element can have multiple conditional effects, each representing different mutually exclusive possible outcomes. In other words, the particular conditional effects that will hold following the execution of a composable element will depend on the actual execution of that component (e.g. whether a request is approved or rejected or whether execution of a service is successful or not). A conditional effect is itself a collection of actions, each either asserting or deleting status objects. Status objects are defined in relation to OWL classes. A status class can have several properties. For example, in describing a *purchase order processing*, service a "submitted" class can be used to indicate that a purchase order has been submitted. These properties are instantiated at runtime based on bindings (defined at design time) to relevant input and output parameters.

A composite process is described in terms of a process model. The model details both its control structure and data flow structure. A process is recursively defined as either a "Composable Element" or a "Composite Process". A "Composite Process" contains one or more sub-processes. Sub-processes are to be executed according to control constructs. Examples of control constructs include "sequence", "choice" and "parallel". Each process has a set of parameters, including "inputs", "outputs", "preconditions" and "effects". A "Composite Process" is also described in terms of "Perform" constructs that specify how data flows across the process. This is done using a "Consolidation" construct that maps input and output parameters of composable elements onto one another ("dataflow consolidation").

3.2 Annotations: Cost-benefit Tradeoffs

Legacy GP elements already include input and output parameter descriptions that are defined in relation to a small set of possible types (e.g. *string, integer, business object*). Minimally these types can automatically be converted into corresponding ontology elements. At the same time our framework allows users to optionally refine these descriptions and to map service parameters onto more specific classes. For instance, rather than specifying an input parameter as a string, one might define it as an *employee_name*, which itself may be defined as a subclass of *string* in a domain specific ontology. While optional, more detailed descriptions enable more sophisticated reasoning functionality thereby leading to more and better support for the user.

There are however cost-benefit tradeoffs associated with the development of rich ontologies and annotations and it would be unrealistic to assume their existence from day one. Instead our expectation is that over time users will learn to appreciate the better support provided by these annotations and will be more willing and able to invest the necessary effort to develop them. Our mixed initiative framework does not assume the existence of rich and accurate ontologies and annotations. Clearly in the absence of such annotations, the support provided by our framework is not as powerful and may occasionally be itself inaccurate. It is therefore critical for this support to never hinder the user but rather to let the user choose when to invoke it and whether or not to follow its recommendations. As users invoke mixed initiative functionality and identify what appear to be inaccurate or incomplete annotations, it is critical to enable them to easily examine and, if necessary, modify these annotations (subject to proper approval procedures). As annotations become more complete and accurate, we expect GP users to increasingly rely on our mixed initiative support and to make fewer errors as they build composite applications and services (e.g. fewer mismatches between input and output parameters, fewer step omissions in the construction of composite processes, etc.). This in turn should translate into higher quality processes and an overall increase in productivity.

4. Overall Architecture & Underlying Reasoning

4.1 Overall Architecture

The implementation of our mixed initiative semantic web service discovery and composition framework in the context of SAP's Guided Procedures comprises (Fig. 2):

- 1. Enhancements of the GP graphical user interface with access not just to core GP functionality (e.g. editing callable objects, actions and blocks) but also to a growing collection of mixed initiative service discovery and composition functionality. Invoking this mixed initiative functionality results in requests being sent to a mixed initiative service discovery and composition reasoner.
- 2. Services to (de)register both services and ontologies
- 3. The mixed initiative semantic web service and discovery reasoner itself, which is implemented as an independent module. As already indicated, while an initial ver-

sion of this module has been integrated in GP, the module itself has been designed so that it could play a similar role in other service composition/process development environments

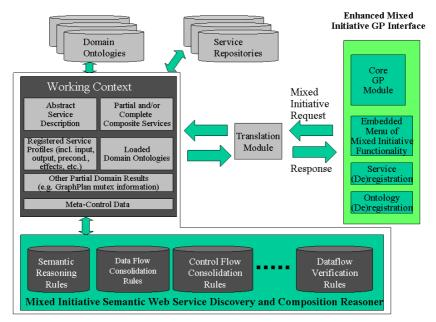


Fig. 2. Overall architecture

This latter module is implemented in the form of a rule-based engine (currently using JESS, a high-performance Java-based rule engine [7]). Rules in the engine implement a growing collection of mixed initiative service discovery and composition functionality, which itself combines two forms of reasoning:

- 1. **semantic reasoning** (e.g. reasoning about classes and subclasses as well as about more complex constructs supported by the OWL language)
- 2. **service composition planning** functionality implementing extensions of the highly efficient GraphPlan algorithm [10,11] itself reimplemented using JESS rules.

This underlying reasoning functionality is further discussed in Subsections 4.2 and 4.3. Facts in the rule-based reasoner are organized in a **working context** (Fig. 2). They include:

- An abstract description of the desired composite service
- A description of partial or complete service(s) generated to satisfy the user's request these composite services may also include inconsistencies
- Profiles describing registered composable elements (or "services")
- Facts contained in or inferred from registered ontologies
- Partial domain results, produced while processing mixed initiative requests. This information, while dynamic, is maintained as it tends to change only slightly from one user request to the next (during the composition of a given service). Housekpeeing rules, not depicted in Fig. 2, help remove facts that have been invalidated. Examples of partial results include nodes, edges, levels and "mutex" information derived as part

of the Graphplan algorithm (see 4.3) or candidate matches for dataflow consolidation between two consecutive services.

 Meta-control data is also maintained in the working context in the form of predicates corresponding to different mixed initiative requests. These facts in turn trigger rules associated with the corresponding mixed initiative functionality, e.g rules implementing service discovery, parameter consolidation, dataflow verification, etc.

4.2 Semantic Reasoning

This functionality enables our module to load OWL ontologies and annotations and reason about them. This is done using an OWL-Lite Meta-Model, expressed in CLIPS, the modeling language used by JESS. An example of such a meta-model can be found in [22]. A translator is used to convert OWL-Lite ontologies into JESS triples. Our current implementation is based on Jena's RDF/XML Parser, ARP [25].

4.3 Service composition planning

This functionality is implemented using extensions of the GraphPlan algorithm. This is an algorithm that combines:

- reachability analysis to determine whether a given state (e.g. a combination of effects) can be reached from another state (e.g. the state reached after invoking an initial set of services), and
- **disjunctive refinement**, namely the addition of constraints between steps to resolve possible inconsistencies

In this algorithm, services and propositions (i.e. input, output, preconditions and effects in our model) are organized in layers in a "graphplan" that is iteratively analyzed and refined to obtain one or more service composition plans – if such plans exist. The graphplan consists of nodes, edges and layers (or levels). Possible inconsistencies are represented in the form of "mutex" information. This information in turn can be used to support mixed initiative functionality such as recommending possible ways in which to sequence services ("control flow"). Clearly, when used in one step, the GraphPlan algorithm can help identify all possible composite services satisfying an abstract description. Instead, we use a variation of this algorithm that enables us to find one or more plans at a time. This approach allows users to specify how many composite services they want to evaluate at a time and is also more practical, given the potentially large computational effort involved in identifying all possible composite services compatible with a given request. Other examples of mixed initiative functionality supported by this planning algorithm include:

- Identifying some or all services capable of producing a given effect or a given output
- Identifying all services that could be invoked following the execution of a given service
- Detecting conflicts between a selected service and other services already selected as part of a partial solution and suggesting ways of resolving these conflicts (using mutex information)

 Suggesting modifications to the abstract description of a desired composite service if no plan can be can be found for the current description – Note that our approach does not require that an abstract description be provided: some users may provide such a description and others may not.

Graphplan expansion and the mutex generation are implemented as Jess rules, while plan extraction is implemented as a combination of Jess queries and Java functions.

The following scenarios further illustrate ways in which mixed initiative functionality can assist users as they work on developing new composite applications.

Scenario 1: Examples of user-oriented services based on dataflow consolidation functionality

A user has added a new service (or step) to a partial process and now attempts to map the new service's input parameters onto the outputs of services already present in the partial process. The following are examples of user-oriented services based on dataflow consolidation functionality

- One such service can be provided to suggest possible mappings
- A similar service can also help identify input parameters that cannot be mapped, which in turn can help the user identify missing steps in the current process (e.g. a request for approval has to be submitted in order to generate a particular input value such as the employee ID of the person required to authorize the new step).
- Alternatively, the user might decide to manually map the new service's input parameters onto the output parameters of other steps in the partial process. She can then invoke dataflow consolidation functionality to verify her choices. An indication that one of the mappings is inconsistent means either of two things: (a) she made a mistake; (b) an annotation is incorrect. In the latter case, the user can decide to override the system's recommendation and, optionally, submit a request for the conflicting annotation to be corrected or a more general record can be created for future inspection by an annotation specialist.

Scenario 2: Examples of user-oriented services based on service discovery functionality

The partial process created by a user does not yet satisfy some of the desired effects (or produce some of the desired outputs) specified in the abstract process description she has specified. The following are examples of user-oriented services based on service discovery functionality that can assist the user:

- The user can select one or more of the not-yet-satisfied desired effects and request a list of services capable of producing them
- Alternatively, she can select a particular step in the current partial process (e.g. the last step) and request a list of all services that can potentially be invoked at that point
- More complex versions of the above services could eventually be provided. An example would be a service that allows users to request a list of services that satisfy additional constraints (e.g. find me a service that does X from one of the company's preferred service providers)

Scenario 3: Examples of user-oriented services based on mutex information

The user has just added a new step to the current working process Examples of user-oriented services based on mutex information:

- Mutex information can be used to help the user identify valid places where to insert the new step/service into the existing process
- It can also be used to verify sequencing decisions made by the user

By now, it should be obvious that, by breaking down service discovery and composition functionality into finer, user-oriented services, it becomes possible to effectively support a vast number of possible scenarios, each corresponding to somewhat different situations and work styles. It should also be clear that the same functionality (e.g. computing mutex information, or supporting data consolidation) can be repackaged in a number of different ways. Often the underlying functionality does not even have to be complex. The key is in presenting it to the user at the right time and in a usable, non-obtrusive way. Our approach is to incrementally add more such services, evaluate their usefulness and, if necessary, refine the ways in which they are presented to users.

5. Guided Procedure Scenario Revisited

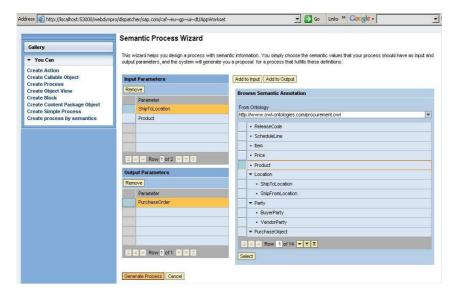


Fig. 3: Specifying an abstract composite service profile in relation to concepts in an ontology

In a typical interaction with the semantically enhanced version of GP, a user will provide a high level description of a desired composite service. This description can be entered using a wizard that allows users to specify desired service profile attributes (e.g. input/output parameters, preconditions and effects) in relation to loaded ontologies (e.g. see screen shot in Fig. 3). This specification is loaded into the semantic service discovery and composition reasoner's working context, where it will help constrain future mixed initiative requests from the user. A simple (and admittedly naive) request might be to automatically search for one or more composite services that match the user's composite service description. Other more typical requests are in the form of incremental steps, where users iteratively look for composable elements that help satisfy part of the service description, refine the control flow and data flow of selected composable elements, and possibly revise the original composite service until a satisfactory solution is obtained.

Fig. 4 displays a typical screen shot, where a user invokes mixed initiative functionality to obtain suggestions on how to consolidate the input and output of two consecutive services intended to be part of a composite process referred to as "Purchase Order Scenario". Here, based on sub-class relationships in a domain ontology, the system recommends consolidating an output parameter called "warehouse address" with the "ship to location" input parameter of a subsequent service.

Edit View Favorites Tool	s Help											
Back + 🕥 - 💌 😰 🔮	Searc	h 🔆 Favorites 📢	Media 🧭	Q. J			17-	8 3				
ess http://locahost:53000/we							• •	Go Lini	ks » Goog	le -		÷
					10.00							0.0.000
ock: Purchase C	order Sc	enario										Ga
	nuer be	charro										
w												
964 80 10 12 12			企业路									
Name	Туре		Target	Item			Version	Optional	Description			
👻 🊦 Purchase Order Scena	rio Seq	uential Block		Purchase	e Order	Scenario	0	0.2		Purchase orde	er process	
👻 🌛 Purchase Requisitio	n Acti	n		Purchase Requisition		1	0.1		Purchase requisition			
Result State												
• 🔊 Purchase Requisition C		ble Object for Execution		Purchase Requisition Purchase Order			0.1		Purchase requisition set		vic	
Purchase Order Row 1 of 5	Activ	חכ		Purchase	e Urdel		Cal.	0.2		Purchase or a	u1	
Row 1 of 5 C C C	dit mode)		/iew Permissions							Purchase ora	u r	
Row 1 of 5 C C C			/lew Permissions			Attachments		liable Objec	its Usage			Param
Row 1 of 5 C C C	e dit mode) rameters (Rol	es Permissions / V			ntics	Attachments	Info Ca	liable Objec	t s Usage ded Parameter	Input Parameter		
Row 1 of 5 2 2 2 ck: Purchase Order Scenario (c Basic Dita Exceptions Pa	e dit mode) rameters (Rol	es Permissions / V		Semar Map Un	ntics group	Attachments	Info Ca	llable Objec Consolida Renome	t s Usage ded Parameter	Input Parameter	r <u>s</u> Output	ical Det
Row 1 of 5 2 2 2 ck: Purchase Order Scenario (c Basic Data Exceptions Pa Enable Semantic Mapping Propu	edit mode) rameters Rol	es Permissions V	Consolidation]	Semar Map Un	ntics group	Attachments Remove from	Info Ca	liable Objec Consolida Rename	ts Usage ded Paramater Show Too Vin. Required	Input Parameter Innical Details () Max. Allowed 1	rs Output HideTechn	ical Det
Row 1 ot 5 Row 1 ot 5 Row 1 ot 5 Row 1 Row 1 ot 5 Row 1 R	odit mode) ranctors Roj object Type String	es Permissions V Propose Semantic V Semantic Type Customer Address OfficeAddress	Parameter Def Purchase Req Purchase Req	Semar Map. Un lined For uisition uistion	ntics group	Attachments Remove from Technical Name parameter1 parameter2	Info Ca	liable Objec Consolida Renome sspace	tts Usage ded Parameter Show Teo Min Required 0	Input Parameter Innicial Details II Max. Alowed 1	rs Output HdeTechn Is Input No No	ical Det Is Out Yes Yes
Cortex Parameter Cortex Parameter Cortex Parameter Cortex Character Cortex Character Character C	dit mode) rametors Rol see Consolidation Object Type String String String	Propose Semantic Dropose Semantic Semantic Type Customer Address Office/Address BillingAddress	Parameter Def Purchase Req Purchase Req Purchase Req	Semar Map Un lined For uistion uistion	group List	Attachments Remove from Technical Name parameter1 parameter3	Info Ca	liable Object Consolida Renome sspace 0 C	ts Usage ded Paramoter Show Too Vin, Required	Input Parameter Innical Details II Max. Alowed 1 1 1	rs Output HideTechn Is Input No No No	ical Det Is Out Yes Yes Yes
Kow 1015	edit mode) remeters Rol object Type String String String String	es Permissions V Propose Semantic V Semantic Type Customer Address Office.Address Billing.Address Supplier Address	Consolidation.) Parameter Def Purchase Req Purchase Req Purchase Req Purchase Req	Semar Map Un ined For uistion uistion uistion	rtics group List	Attachments Remove from Technical Name parameter1 parameter2 parameter3 parameter4	Info Ca	liable Okjec Consolida Renome C C C C C C C C C C C C C C C C C C C	tts Usage ted Parameter Show Too Vin, Required	input Parameter Innical Details P Max. Atowed 1 1 1	rs Output HideTechn Is input No No No	ical Det Is Out Yes Yes Yes Yes
Cortex Parameter Cortex Parameter Cortex Parameter Cortex Parameter Cortex Parameter Cortex Data Cortex	odit mode) remeters Rol object Type String String String String String	Permissions V Propose Semantic Semantic Type OutfoorAddress OfficeAddress Suppler Address Suppler Address MobilePhoreNumber	Consolidation) Parameter Def Purchase Req Purchase Req Purchase Req Purchase Req Purchase Req	Map Cin Ined For uistion uistion uistion uistion	group List	Attachments Remove from Perameter1 parameter2 parameter3 parameter5	Info Ca	liakte Objec Consolida Renome espace C C C C C C C C C C C C C C C C C C C	tts Usage ded Parameter Show Tec Vin Required D	Input Parameter Innical Detaits 1 Max. Alowed 1 1 1 1	rs Outout HideTechn Is input No No No No	Is Out Yes Yes Yes Yes Yes Yes
Row 1 or 5 Row 1	edit mode) remeters Rol object Type String String String String String	es Permissions V Propose Semantic V Semantic Type Customer Address Dilling Address Billing Address Suppler Address MobilePhoneNumber OfficePhoneNumber	Consolidation) Parameter Def Purchase Req Purchase Req Purchase Req Purchase Req Purchase Req	Map Cin Ined For uistion uistion uistion uistion uistion	group List	Attachments Remove from Technical Name parameter1 parameter3 parameter3 parameter4 parameter5 parameter6	Info Ca	Iside Objec Consolide Reneme consolide consoli	ted Parameter Show Teo Vin. Required 0 0 0 0 0 0 0 0 0 0 0 0 0 0 0 0 0 0 0	Input Parameter Innical Details () Max. Allowed 1 1 1 1	rs Qutput HideTechn Is Input No No No No No	Yes Yes Yes Yes Yes Yes Yes Yes
Kow 1 or 5 Kow 1 or 5 Kow 1 or 5 Kow 1 or 5 Kow 1 K	dit mode) ranstars Rol object Type String String String String String String	es Permissions V Sementic Type Outsomer Address Office-Address Supplier Address Supplier Address MubilePhonePhumber OfficePhoneNumber	Parameter Def Purchase Req Purchase Req Purchase Req Purchase Req Purchase Req Purchase Req Purchase Req Purchase Req	Seman Map Un lined For uistion uistion uistion uistion uistion er	group List	Attachments Remove from Technical Name parameter3 parameter3 parameter3 parameter5 parameter1.f	Info Ca	liable Okjeco Consolida Rename co co co co co co co co co co co co co	ts Usage Show Too Vin. Required 0 0 0 0 0 0 0 0 0 0 0 0 0 0 0 0 0 0 0	Input Parameter Innicsi Details P Max. Alowed 1 1 1 1 1 1	rs Output HeleTechn Is Input No No No No No No No No Yes	Yes Yes Yes Yes Yes Yes Yes No
Row 1 or 5 Row 1 or 5 Row 2 R	edit mode) rameters Rol Object Type String String String String String String String String String String	es Permissions V Propone Semanticu Semantic Type Ostomer Address BillingAddress Address BillingAddress BillingAddress	Consolication Parameter Def Purchase Req Purchase Req Purchase Req Purchase Req Purchase Req Purchase Req Purchase Crid	Seman Map Un Ined For uistion uistion uistion uistion er er	group	Attachments Remove from Technical Name parameter1 parameter3 parameter3 parameter5 parameter1.1 parameter2.1	Info Ca	llakte Objec Controlide Renome C C C C C C C C C C C C C C C C C C C	ts Usage dea Parameter Showr Too vin, Required	hiput Parameter hipical Details 1 Max. Alowed 1 1 1 1 1 1 1	rs Output HeleTechn Is Input No No No No No No Yes Yes	Ves Yes Yes Yes Yes Yes No No
ck: Purchese Order Scenario (Basc Data Contentio (Basc Data Contentio (Basc Data Contentio (Content Parameter @Weerhouse eddress @Office datess @Office datess @Office datess @Office phone @Office phone @Offic	Adit mode) remotors Rol String String String String String String String String String String String String String String	es Permissions V Benarics Type Customer Address Office Address Suppler Address BillingAddress BillingAddress BillingAddress BillingAddress	Consolidation Parameter Def Purchase Req Purchase Req Purchase Req Purchase Req Purchase Req Purchase Req Purchase Ord Purchase Ord	Seman Map Un lined For uistion uistion uistion uistion er er er	group List	Attachments Remove from Technical Name parameter3 parameter3 parameter3 parameter5 parameter3.1 parameter3.1	Info Ca	liakte Objec Consolide Rename C C C C C C C C C C C C C C C C C C C	tts Usage ded Parameter Stow Ter Vin Required	Input Parameter Innical Details P Max. Allowed 1 1 1 1 1 1 1 1	ts Output HideTechn Is Input No No No No Yes Yes Yes	Ves Yes Yes Yes Yes Yes No No No
Row 1 or 5 ck: Purches Order Scenario (Base Data Ecceptors Pa Chable Semarkic Mapping Proc Context Samarkic Mapping Pro	Adit mode) renetors Rol Object Type String String String String String String String String String String String String String	Permasions V Propose Semantics	Consolitation) Parameter Def Purchase Req Purchase Req Purchase Req Purchase Req Purchase Req Purchase Req Purchase Crid Purchase Ord Purchase Ord Purchase Ord	Map Cin lined For uistion uistion uistion uistion uistion er er er er er	group	Attachments Remove from parameter1 perameter3 perameter3 perameter3 perameter5 perameter5 parameter1.1 perameter2.1 perameter3.1	Info Ca	Ilable Object Consolide Renome Space	ts / Usage Show Tec Show Tec S	Input Parameter Innicol Details	ts Output HideTechn Is input No No No No Yes Yes Yes Yes	Ves Yes Yes Yes Yes Yes No No No No
ck: Purchese Order Scenario (Basc Data Contentio (Basc Data Contentio (Basc Data Contentio (Content Parameter @Weerhouse eddress @Office datess @Office datess @Office datess @Office phone @Office phone @Offic	Adit mode) remotors Rol String String String String String String String String String String String String String String	es Permissions V Benarics Type Customer Address Office Address Suppler Address BillingAddress BillingAddress BillingAddress BillingAddress	Consolidation Parameter Def Purchase Req Purchase Req Purchase Req Purchase Req Purchase Req Purchase Req Purchase Ord Purchase Ord	Semar Map Un lined For uistion uistion uistion uistion uistion er er er er er er er	group	Attachments Remove from Technical Name parameter3 parameter3 parameter3 parameter5 parameter3.1 parameter3.1	Info Ca	liakte Objec Consolide Rename C C C C C C C C C C C C C C C C C C C	ts Usage ded Parameters Show Tech Min, Required 0 0 0 0 0 0 0 0 0 0 0 0 0 0 0 0 0 0 0	Input Parameter Innical Details P Max. Allowed 1 1 1 1 1 1 1 1	ts Output HideTechn Is Input No No No No Yes Yes Yes	Ves Yes Yes Yes Yes Yes No No No

Fig. 4: Suggestions on consolidating input and output parameters of two consecutive services

6. Implementation Details and Evaluation

Our mixed initiative semantic service discovery and composition reasoner has been implemented using Jess. Ontologies are expressed in OWL, while the services are described using a slightly modified fragment of OWL-S. An OWL metamodel [22] is loaded into Jess as facts. We use Jena to translate OWL documents into triples – also represented in Jess facts. Mixed initiative rules based on the GraphPlan algorithm have been implemented to support an initial set of mixed initiative functionality, including service discovery, dataflow consolidation, control flow and verification functionality.

The resulting system has been integrated with SAP's Guided Procedure framework and evaluated on an IBM laptop with a 1.80GHz Pentium M CPU and 1.50GB of RAM. The laptop was running Windows XP Professional OS, Java SDK 1.4.1 and Jess 6.1. Below, we report results obtained using ontologies from the Lehigh University Benchmark (LUBM) [26]. The results are based on the university example with around 50000 triples. Results are reported for repositories of 100, 500 and 1000 randomly generated semantic web services. Each randomly generated service had up to 5 inputs and 5 outputs. Input and output parameter types were randomly selected from the classes in the domain ontology. Performance, measured in the term of CPU times (in milliseconds), has been broken down as follows:

- Service and ontology loading time this is typically done once when launching the system. Registering a single new service is an incremental process that only requires a tiny fraction of this time.
- Semantic reasoning time, which mainly involves completing domain ontologies once they have been loaded, is also typically performed just when launching the system
- **Request processing**: This is the time required to automatically generate composite services that match a randomly generated abstract composite service description. This time depends on the number of valid composite services one wishes to generate. For each service repository size, performance for two such values (number between parentheses) is reported.

As can be seen, the time it takes to produce multiple composite services ranges between 0.5 and 4 seconds. This seems quite acceptable, especially given that most of the time users will submit more incremental, and hence less time consuming, requests. The time it takes to load the system is higher than we would like, though we believe that, with some code optimization and possibly more powerful hardware, it will prove to be quite acceptable as well.

	CPU time (in milliseconds)					
Nb. Services (Nb. Sol.)	Ontology and service loading	Semantic Reasoning	Request Processing			
100 (12)	54468	86475	1041			
100 (211)	52445	89035	3141			
500 (2)	52465	206687	511			
500 (40)	53166	220227	1702			
1000 (3)	54689	477467	1235			
1000(78)	57944	457207	4116			

While encouraging, these are only preliminary results and further testing is needed to fully evaluate the scalability of our approach. In addition, detailed experimentation with actual users will be needed to fine tune the way in which mixed initiative functionality is presented and to eventually evaluate the full benefits of our approach from a productivity and solution quality standpoint.

7. Summary and Concluding Remarks

In this article, we have summarized ongoing work on the development of a mixed initiative semantic web service discovery and composition framework. In contrast to most work on semantic web service discovery and composition, our approach does not assume the existence of rich and accurate annotations from day one. Instead, it is intended to selectively intervene and assist users in some of their tasks by providing suggestions, identifying inconsistencies, and completing some of the user's decisions. Users are always in control and decide when and how much to delegate to supporting functionality. The quality and accuracy of the support provided by our framework is intended to improve over time, as users learn to develop richer and more accurate annotations.

An initial version of this framework has been integrated and evaluated in the context of SAP's Guided Procedures, a central element of the company's Enterprise Service Architecture. Initial empirical results have confirmed the viability of our underlying reasoning framework, which leverages a combination of semantic reasoning functionality and of service composition planning functionality based on the GraphPlan algorithm Rather than being implemented in a monolithic manner, this functionality has been broken down and extended to support an initial collection of user-oriented, mixed initiative services. Over time, we plan to further extend and refine this collection of services. While our initial results are promising, we recognize that additional testing (and fine tuning) will be needed to fully realize and evaluate the potential of our approach and to measure actual improvements in both user productivity and solution quality.

Acknowledgements

The "Smart Service Discovery and Composition" work reported herein has been conducted in collaboration by Sadeh Consulting and SAP Inspire The authors would like to thank Lutz Heuser and Claudia Alsdorf for supporting this project. Special thanks to Shuyuan Chen, Horst Werner, Kiril Bratanov and Daniel Hutzel for their contributions to the project and to Heinz Wuerth, Frank Schertel and Stamen Kotchkov for many helpful interactions and for their help integrating this technology into SAP's GP framework.

References

- [1]W3C: OWL Web Ontology Language Overview, W3C Recommendation, Feb. 2004, http://www.w3.org/TR/owl-features/
- [2]Martin et al., OWL-S: Semantic Markup for Web Services, W3C member submission, Nov. 2004. http://www.w3.org/Submission/OWL-S/
- [3]D. Hildum, N. Sadeh, T.J. Laliberty, S. Smith, J. McA'Nulty, and D. Kjenstad, Mixed-initiative Management of Integrated Process-Planning and Production-Scheduling Solutions, *Proceed*ings of NSF Research Planning Workshop on Artificial Intelligence and Manufacturing, June, 1996.
- [4]N. M. Sadeh, D. W. Hildum, T. J. Laliberty, J. McA'Nulty, D. Kjenstad, and A. Tseng. "A Blackboard Architecture for Integrating Process Planning and Production Scheduling". *Concurrent Engineering: Research and Applications*, Vol. 6, No. 2, June 1998.
- [5]J. Rao. Semantic Web Service Composition via Logic-based Program Synthesis. PhD Thesis. December 2004.
- [6]E. Friedman-Hill. Jess in Action: Java Rule-based Systems, Manning Publications Company, June 2003, <u>http://herzberg.ca.sandia.gov/jess/</u>.

- [7] F. Gandon and N. Sadeh, "Semantic Web Technologies to Reconcile Privacy and Context Awareness", Web Semantics Journal. 1(3), 2004.
- [8] K. Sycara, S.Widoff, M. Klusch, and J. Lu. Larks: Dynamic matchmaking among heterogeneous software agents in cyberspace. *Autonomous Agents and Multi-Agent Systems*, 5(3), September 2002.
- [9] J. O'Sullivan, D. Edmond, and A. T. Hofstede. What's in a service? Towards accurate description of non-functional service properties. *Distributed and Parallel Databases*, 12:117.133, 2002.
- [10] A. Blum and M. Furst, "Fast Planning Through Planning Graph Analysis", Artificial Intelligence, 90:281—300, 1997.
- [11] C. Anderson, D. Smith and D. Weld. Conditional Effects in Graphplan, The 4th Intl. Conference on AI Planning Systems (AIPS-98), Pittsburgh, PA, 1998.
- [12] J. Rao and X. Su. "A Survey of Automated Web Service Composition Methods". Proceedings of the 1st Intl. Workshop on Semantic Web Services and Web Process Composition, San Diego, 2004.
- [13] J. Peer, Web Service Composition as AI Planning a Survey, Technical Report Univ. of St. Gallen, 2005 <u>http://elektra.mcm.unisg.ch/pbwsc/docs/pfwsc.pdf</u>
- [14] F. Casati, S. Ilnicki, and L. Jin. Adaptive and dynamic service composition in EFlow. In Proceedings of 12th International Conference on Advanced Information Systems Engineering(CAiSE), Stockholm, Sweden, June 2000. Springer Verlag.
- [15] E. Sirin, J. Hendler, and B. Parsia. Semi-automatic composition of Web services using semantic descriptions. In Proceedings of Web Services: Modeling, Architecture and Infrastructure, 2002.
- [16] Rainer Anzboeck and Schahram Dustdar, Semi-automatic generation of Web services and BPEL processes - A Model-Driven approach, *Third International Conference on Business Process Management*, Nancy, September 2005
- [17] SAP ESA http://www.sap.com/solutions/esa/index.epx
- [18] SAP NetWeaver http://www.sap.com/solutions/netweaver/index.epx
- [19] SAP Composite Application Framework http://www.sap.com/solutions/netweaver/components/caf/index.epx
- [20] SAP Guided Procedures http://www.sap.com/solutions/netweaver/cafindex.epx
- [21] Web Service Modeling Ontology, http://www.wsmo.org/
- [22] Gandon, F and Sadeh, N. "OWL Inference Engine Using XSLT and JESS", 2003. Available at: <u>http://www.cs.cmu.edu/~sadeh/MyCampusMirror/OWLEngine.html</u>
- [23] METEOR-S. http://lsdis.cs.uga.edu/Projects/METEOR-S/
- [24] WSDL-S http://lsdis.cs.uga.edu/library/download/WSDL-S-V1.html
- [25] The Jena RDF/XML Parser, http://www.hpl.hp.com/personal/jjc/arp/
- [26] The Lehigh University Benchmark, http://swat.cse.lehigh.edu/projects/lubm/
- [27] J.F. Allen, Mixed initiative planning: Position paper. ARPA/Rome Labs Planning Initiative Workshop, 1994.
- [28] M.H. Burstein and D.V. McDermott. Issues in the development of human-computer mixedinitiative planning. *In Cognitive Technology: In Search of a Humane Interface*, 285–303. Elsevier, 1996.